Monetra®

Merchant Account Setup Worksheet

Merchant Account Setup Worksheet v9.10.1 Build 240429007 Generated On: May 10, 2024

Copyright 1999-2024 i3 Verticals, LLC

The information contained herein is provided "As Is" without warranty of any kind, express or implied, including but not limited to, the implied warranties of merchantability and fitness for a particular purpose. There is no warranty that the information or the use thereof does not infringe a patent, trademark, copyright, or trade secret.

i3 Verticals, LLC shall not be liable for any direct, special, incidental, or consequential damages resulting from the use of any information contained herein, whether resulting from breach of contract, breach of warranty, negligence, or otherwise, even if Monetra Technologies has been advised of the possibility of such damages. Monetra Technologies reserves the right to make changes to the information contained herein at anytime without notice. No part of this document may be reproduced or transmitted in any form or by any means, electronic or mechanical, for any purpose, without the express written permission of i3 Verticals, LLC

First Data - Nashville North (aka Envoy via EDC) (NASHNORTH)

Help Desk Phone: 800-555-9966

Supported Card Types: (C)redit, (D)ebit, (E)BT

Merchant Field	Field	Required	Monetra Name	Description
North Merchant Number			MERCHID	Merchant Number for North as provided by processor (not Discover or Amex merchant numbers)
Terminal ID	6 Alpha-Numeric	CDEG	TERMID	Terminal Identification Number
Datawire ID	1 - 32 Alpha- Numeric	umeric		ID assigned for the Datawire HTTPS internet gateway. Required for internet transport of transactions. If blank will attempt autoprovisioning.
Prestigious Property	1 Alpha		PPROPERTY	Lodging Prestigious Property indicator
Service Phone	10 Numeric		SERVICEPHONE	Phone number for client to call for assistance formatted as NNNNNNNNN
Merchant Tax ID	9 - 15 Alpha- Numeric		TAXID	Merchant Tax ID / FEIN / Federal Employeer ID Number. Required for Level 2 and/or 3 processing.
Merchant Postal Code	5 - 9 Alpha- Numeric	С	ZIPCODE	Merchant postal code (no spaces or dashes). Used for Level II qualifications.
Tokenization ID	4 Alpha-Numeric		TOKENIZATION	Assigned Tokenization ID by First Data. When configured, will tokenize all cards. Required when using encryption.
Encryption	1 - 11 Alpha		ENCRYPTION	Whether or not to support TransArmor Encryption. Leave blank if not supported. Possible values: UnsignedRSA, IngenicoRSA.
Token Acceptance Only	1 - 5 Free Form		TOKENACCEPTO NLY	Setting this value to true when tokenization is enabled will prevent auto- tokenization, but allow acceptance of tokens. Must be off if using encryption.

First Data - Nashville North (aka Envoy via EDC) (NASHNORTH)

Instructions for use:

Account Rep: Please fill out the form below and then fax (or email) it back to the merchant of record. Note: It is imperative that the information provided below is both accurate and complete for the Monetra system to properly function.

Merchant: Once you have recieved the information provided below, enter it into the Monetra system as per the current installation procedures located at http://www.monetra.com/documentation

Circle a SINGLE industry type listed below:

Retail(R) Mail-Order/Phone-Order(M) E-Commerce(E) Restaurant(F) Lodging(H) Retail Self-Serve(RS)

Circle ALL payment types that apply:

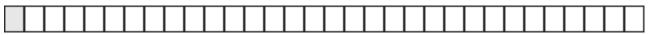
Visa MasterCard American Express Discover Diners Club JCB

Complete all the required fields below. Grey blocks represent required minimum lengths.

North Merchant Number											

Terminal ID

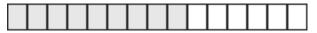
Datawire ID




Prestigious Property

Service Phone								

Merchant Tax ID

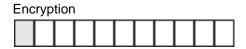


Merchant Postal Code



Tokenization ID

J		



Token	Acce	otance	Only
101011	, .000	planoo	<u> </u>
